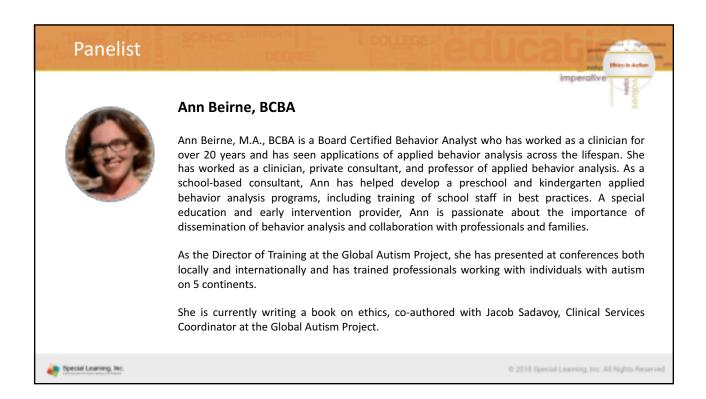
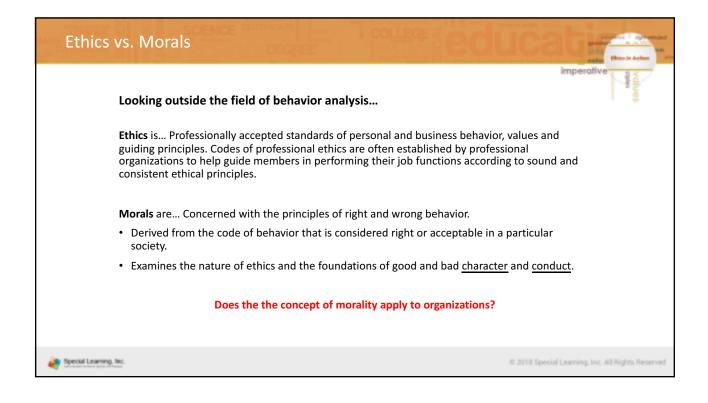
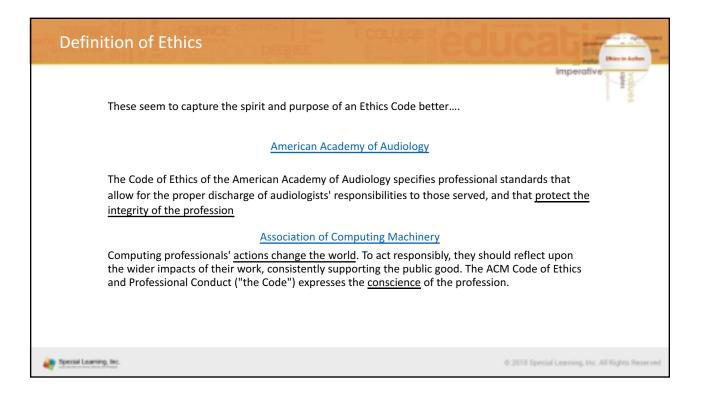


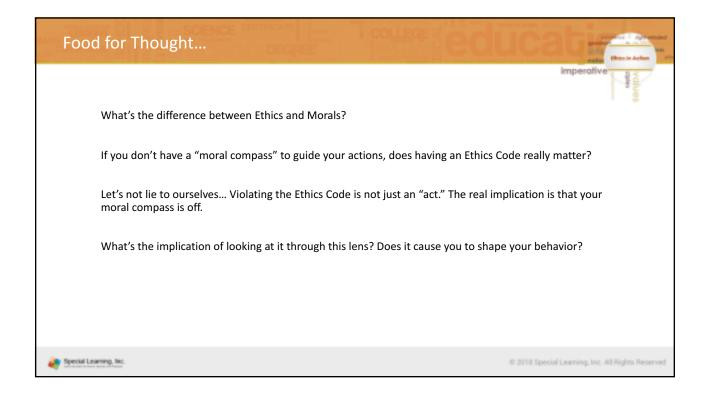
## <text><image><image><image><section-header><text><text><text><text>

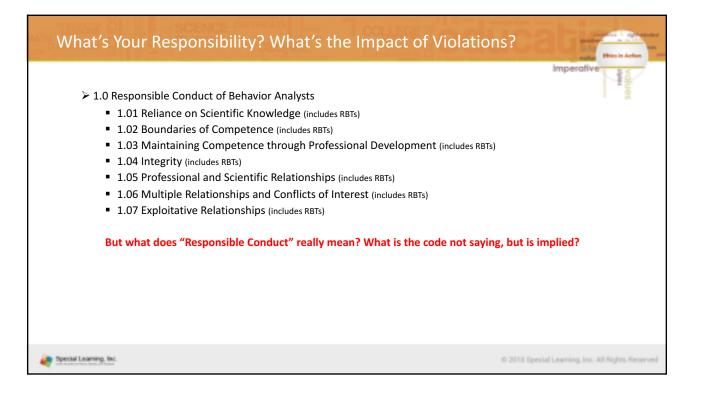


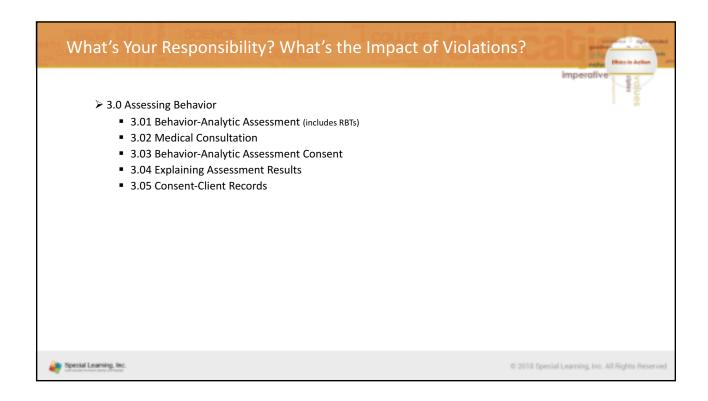
## **Panelist** Imperativ Manny Rodriguez, M.S. During his career that spans over 20 Years, Manny has worked with many organizations across the globe. He is an accomplished practitioner in the field of Behavior Analysis, highly regarded by his customers, and colleagues alike. Manny has held positions both as an external consultant at the largest behavior based consultancies, Aubrey Daniels International and the Continuous Learning Group, as a Global Environmental Health and Safety leader within FMC Corporation, and as Vice President of ABA Technologies, Inc, the largest provider of online education in the field of behavior analysis. From working with Fortune 100 organizations, to start-ups across several industries, Manny has provided expert consulting along with seasoned experience across the world. Today, Manny stretches his entrepreneurial arms as Vice President of Organizational Behavior Management at ACES, as the Executive director of The OBM Network, and as Co-Founder of Chief Motivating Officers. Manny co-authored the four volume series OBM Applied! a practical guide to implementing organizational behavior management, and co-authored with Dr. Paul Gavoni the book Quick Wins! Accelerating School Transformation through Science, Engagement, and Leadership. He continues to write and look for more opportunities to disseminate OBM and behavior analysis across the globe through seminars, workshops, webinars, and in writing. Special Learning, Inc. © 2018 Special Learning. Inc. All Rights Res



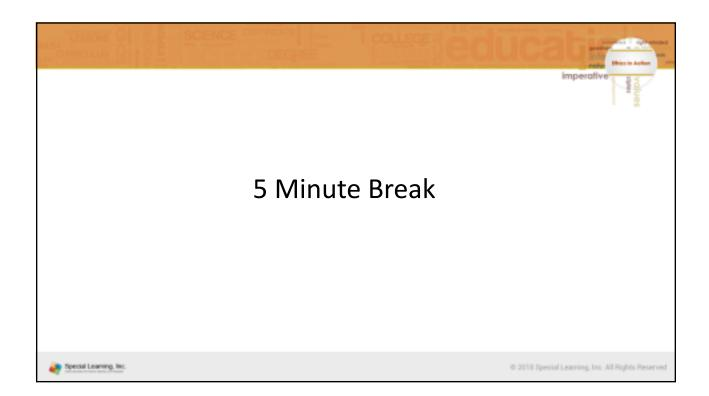


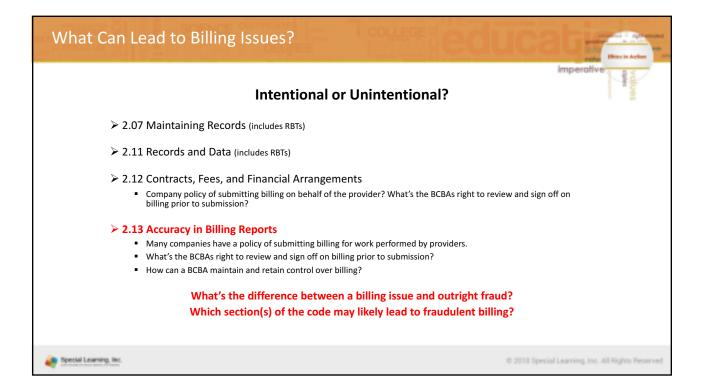












	Agency An	nou	nces Sanct	ions Against	t BA I	Providers							Imper	afive a	
AHASSEE, Fla. – Today the Agency for Health Care Administration (agency) released the following tes on Behavioral Analysis (BA) services. Since May 1, 2018, 13,687 requests for authorization of BA services have been approved, which equates to 11,564 recipients with approvals by eQHealth										Total BA Expenditures		#Approved Recipients		Reimbursement per Recepient	
								April 2018	<b>s</b> \$ 39,3		74,239	11,564	<b>۽</b> (۲	3,405	
From May 15, 2018 to July 13, 2018 253 new BA providers have been enrolled in Medicaid.								May 2018	\$	43,0	70,226	11,564	ı \$	3,725	
The Agency has paid out more than \$100 million for services that have occurred since the eQHealth contract was implemented. Table 1: Expenditures by Payment Month for BA Service Since Transition to eQHealth on 3/26/2018								June 2018	s	<ul><li>\$ 32,648,471</li><li>\$ 16,835,096</li></ul>		11,564	s -	2,823	
								July 2018	\$			11,564	\$	1,456	
	Payment Month	ĊI Si	enditures for BA aims Serviced nce Transition to eQ Heath	% of Total BA Services 47%	Total BA Expenditures (Includes claims serviced prior to 3/26/2018) \$ 39,374,239			Total	\$ 131,9		28,032	79%	\$	11,409	
	April 2018	s	18,573,435						Total BA Expenditures		% of Total BA Services		Payments	Unprocessed	
	May 2018	s	39,044,447	91%	s	43,070,226		April 2018	\$ 39,		47%	\$	18,573,435	\$ 20,800,804	
								May 2018 June 2018	\$ 43, \$ 32,		91% 93%	\$	39,044,447 30,494,262	\$ 4,025,779 \$ 2,154,209	
	June 2018	\$	30,494,262	93%	\$	32,648,471		July 2018	\$ 16,		97%	\$	16,378,601	\$ 456,495	
	July 20181	\$	16,378,601	97%	\$	16,835,096									
	Total	\$	104,490,745	79%	\$	131,928,032		Total	\$ 131,	928,032	79%	\$	104,490,745	\$ 27,437,287	
	atest Date of Payment is July			Data Solutions											

